

Silicon Double Balanced HMIC Mixer 850 - 1050 MHz

Features

- + 35 dBm Typical Input IP3
- 8.3 dB Typical Conversion Loss
- + 15 to + 19 dBm LO Drive
- Fully Balanced Passive Mixer
- NO External Matching Required
- Low Cost Miniature Plastic MLP Package
- RoHS* Compliant with 260 °C. Reflow Capability
- 100% MATTE Tin Plating

Description and Applications

M/A-COM's MA4EXP950H1-1277T is a silicon monolithic 850-1050 MHz, high barrier, double balanced mixer in a low cost, miniature surface mount FQFP-N 3mm Square, 16 lead plastic package. The die uses M/A-COM's unique HMIC silicon/glass process to realize low loss passive elements while retaining the advantages of high barrier silicon schottky barrier diodes to produce a compact device.

These mixers are well suited for GSM and CDMA cellular basestation infrastructure applications where small size and high performance is required. Typical applications include frequency conversion, modulation, and demodulation in wireless receivers and transmitters.

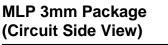
Absolute Maximum Ratings ^{1,2}


Parameter	Maximum Ratings		
Operating Temperature	-40 °C to +85 °C		
Storage Temperature	-65 °C to +150 °C		
Incident LO Power	+20 dBm C.W.		
Incident RF Power	+20 dBm C.W.		
Soldering Temperature	+260 °C		

1. Exceeding these limits may cause permanent damage.

1

2. Please refer to application note M538 for surface mounting instructions.





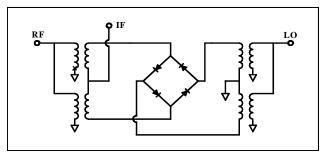
PIN Configuration

PIN	Function	PIN	Function	
1	N/C	9	N/C	
2	N/C	10	RF	
3	LO	11	N/C	
4	N/C	12	N/C	
5	N/C	13	N/C	
6	N/C	14	IF	
7	N/C	15	N/C	
8	N/C	16	N/C	

Ordering Information

Part Number	Package	
MA4EXP950H1-1277T	Tape and Reel	

Mixer Schematic



* Restrictions on Hazardous Substances, European Union Directive 2002/95/EC.

ADVANCED: Data Sheets contain information regarding a product M/A-COM Technology Solutions is considering for development. Performance is based on target specifications, simulated results, and/or prototype measurements. Commitment to develop is not guaranteed. PRELIMINARY: Data Sheets contain information regarding a product M/A-COM Technology Solutions has under development. Performance is based on engineering tests. Specifications are typical. Mechanical outline has been fixed. Engineering samples and/or test data may be available. Commitment to produce in volume is not guaranteed.

- North America Tel: 800.366.2266 / Fax: 978.366.2266
- Europe Tel: 44.1908.574.200 / Fax: 44.1908.574.300
- Asia/Pacific Tel: 81.44.844.8296 / Fax: 81.44.844.8298
 Visit www.macomtech.com for additional data sheets and product information.

M/A-COM Technology Solutions Inc. and its affiliates reserve the right to make changes to the product(s) or information contained herein without notice.

Rev. V2

Silicon Double Balanced HMIC Mixer 850 - 1050 MHz

Electrical Specifications T_A = 25 °C

Parameter	Frequency Range	Test Conditions	Units	Min.	Avg.	Max.
Conversion Loss	850 MHz 850-1050 MHz	LO Drive = +19 dBm RF = -10 dBm, IF = 60 MHz	dB	-	8.1 8.3	9.5 9.5
L - R Isolation	850 MHz 850-1050 MHz	LO Drive = +17 dBm RF Level = -10 dBm	dB	-	58.0 55.0	-
L - I Isolation	850 MHz 850-1050 MHz	LO Drive = +17 dBm RF Level = -10 dBmm	dB		49.0 44.0	-
R - I Isolation	850 MHz 850-1050 MHz	LO Drive = +17 dBm RF Level = -10 dBm	dB		30.0 28.0	- -
RF VSWR	850 MHz 850-1050 MHz	LO Drive = +17 dBm RF Level = -10 dBm	Ratio		1.50:1 2.20:1	- -
IF VSWR	DC - 500 MHz	LO Drive = +17 dBm RF Level = -10 dBm	Ratio		1.70:1	-
LO VSWR	850 MHz 850-1050 MHz	LO Drive = +17 dBm RF Level = -10 dBm	Ratio	-	2.1:1 1.7:1	
Input IP3	850 MHz 850-1050 MHz	LO Drive = +19 dBm RF = -10 dBm, IF = 60 MHz	dBm	-	32.0 33.0	-
Input 1 dB Compression	850 MHz 850-1050 MHz	LO Drive = +17 dBm IF = 60 MHz	dBm		12.1 12.7	-
IF1 dB Bandwidth	DC-200 MHz	LO = 850 MHz @ +17dBm	MHz	0	-	200

2

ADVANCED: Data Sheets contain information regarding a product M/A-COM Technology Solutions is considering for development. Performance is based on target specifications, simulated results, and/or prototype measurements. Commitment to develop is not guaranteed. **PRELIMINARY:** Data Sheets contain information regarding a product M/A-COM Technology Solutions has under development. Performance is based on engineering tests. Specifications are typical. Mechanical outline has been fixed. Engineering samples and/or test data may be available. Commitment to produce in volume is not guaranteed. • North America Tel: 800.366.2266 / Fax: 978.366.2266

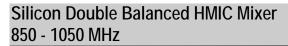
- Europe Tel: 44.1908.574.200 / Fax: 44.1908.574.300
- Asia/Pacific Tel: 81.44.844.8296 / Fax: 81.44.844.8298
 Visit www.macomtech.com for additional data sheets and product information.

M/A-COM Technology Solutions Inc. and its affiliates reserve the right to make changes to the product(s) or information contained herein without notice.



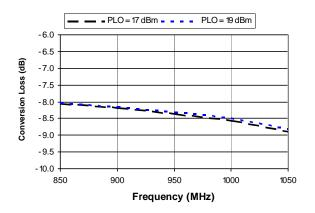
Rev. V2

MA4EXP950H1-1277T

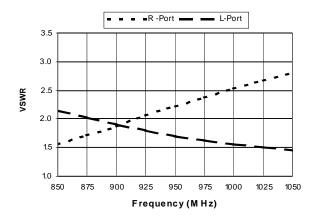


Typical Performance Curves (LO Drive = +17 dBm, RF = -10 dBm, IF = 60 MHz)

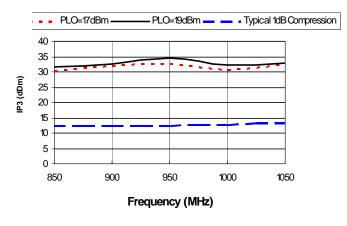
Conversion Loss





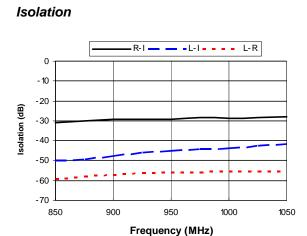




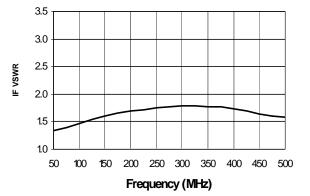


3

ADVANCED: Data Sheets contain information regarding a product M/A-COM Technology Solutions is considering for development. Performance is based on target specifications, simulated results, and/or prototype measurements. Commitment to develop is not guaranteed. **PRELIMINARY:** Data Sheets contain information regarding a product M/A-COM Technology Solutions has under development. Performance is based on engineering tests. Specifications are typical. Mechanical outline has been fixed. Engineering samples and/or test data may be available. Commitment to produce in volume is not guaranteed.







- North America Tel: 800.366.2266 / Fax: 978.366.2266
- Europe Tel: 44.1908.574.200 / Fax: 44.1908.574.300
- Asia/Pacific Tel: 81.44.844.8296 / Fax: 81.44.844.8298
 Visit www.macomtech.com for additional data sheets and product information.

M/A-COM Technology Solutions Inc. and its affiliates reserve the right to make changes to the product(s) or information contained herein without notice.



Rev. V2

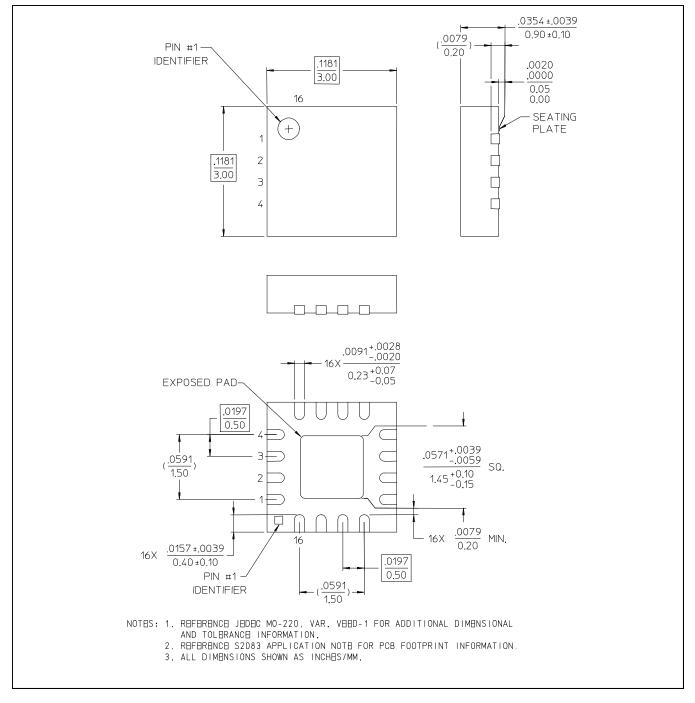
MA4EXP950H1-1277T



Silicon Double Balanced HMIC Mixer 850 - 1050 MHz

Rev. V2

MA4EXP950H1-1277T Outline - 3mm FQFP-N 16 Lead Saw Singulated



4

ADVANCED: Data Sheets contain information regarding a product M/A-COM Technology Solutions is considering for development. Performance is based on target specifications, simulated results, and/or prototype measurements. Commitment to develop is not guaranteed. **PRELIMINARY:** Data Sheets contain information regarding a product M/A-COM Technology Solutions has under development. Performance is based on engineering tests. Specifications are typical. Mechanical outline has been fixed. Engineering samples and/or test data may be available. Commitment to produce in volume is not guaranteed. • North America Tel: 800.366.2266 / Fax: 978.366.2266

• Europe Tel: 44.1908.574.200 / Fax: 44.1908.574.300

• Asia/Pacific Tel: 81.44.844.8296 / Fax: 81.44.844.8298

Visit www.macomtech.com for additional data sheets and product information.

M/A-COM Technology Solutions Inc. and its affiliates reserve the right to make changes to the product(s) or information contained herein without notice.